

REVISTA IBRACON DE ESTRUTURAS E MATERIAIS IBRACON STRUCTURES AND MATERIALS JOURNAL

The influence of low temperature on the evolution of concrete strength

A influência das baixas temperaturas na evolução das resistências do concreto





V. CECCONELLO a vcecconello@gmail.com

B. TUTIKIAN ^b bftutikian@unisinos.br

Abstract

The mechanical strength of concrete can be affected by many conditions, among them the proportion of the mixture and the influence of external agents, such as external temperatures. Thus, the objective of the paper is to analyze the influence of low temperature on the evolution of concrete strength, from the molding of tests specimens cured at various temperatures. The specimens were submitted in the first 7 days, as curing temperatures ranging from 0°C to 25°C, simulating the lowest possible value for the start of the cement hydrations reactions to the considered ideal for development resistances. The results of the experimental program demonstrated at lower cure temperatures the strength of the mixture develops more slowly, as might be expected, but also found after 14 days, the strength of the mixtures was reversed, i.e., concretes cured at higher temperatures lower values. Thus, it was concluded the concrete in cold weather can be beneficial to its mechanical performance to over time, at the expense constructive steps in normal temperature.

Keywords: external agents, low temperatures cure, evolution of resistance, hydration heat of Portland cement paste.

Resumo

As resistências mecânicas do concreto podem ser afetadas por inúmeros condicionantes, como a proporção entre os seus constituintes e a influência de agentes externos, como a temperatura ambiente. Com isso, o objetivo deste artigo é analisar a influência das baixas temperaturas na evolução das resistências do concreto a base de cimento Portland, a partir da moldagem de corpos-de-prova curados em temperaturas variadas. Os corpos-de-prova foram submetidos, nos primeiros 7 dias, a temperaturas de cura que variaram de 0°C até 25°C, simulando as temperaturas mais baixas possíveis para o início das reações de hidratação do cimento até os valores considerados ideais para o desenvolvimento das resistências. Os resultados do programa experimental demonstraram que em temperaturas de cura inferiores a resistência à compressão da mistura se desenvolve mais lentamente, como era de se esperar, porém também verificou-se que a partir dos 14 dias, as resistências das misturas se inverteram, ou seja, os concretos curados a temperaturas superiores apresentaram valores menores. Com isso, concluiu-se que a concretagem em dias frios pode ser vantajosa para o seu desempenho mecânico ao longo do tempo, apesar de prejudicar etapas construtivas em situações normais de temperatura.

Palavras-chave: agentes externos, curas a baixas temperaturas, evolução de resistência, calor de hidratação da pasta de cimento Portland.

Received: 21 Aug 2011 • Accepted: 01 Dec 2011 • Available Online: 01 Feb 2012

^a Programa de Pós Graduação em Engenharia Civil, PPGEC, Unisinos, vcecconello@gmail.com – Av. Unisinos, 950, centro 6 – Exatas, São Leopoldo / RS, Brasil;

^b Programa de Pós Graduação em Engenharia Civil, PPGEC, Unisinos, bftutikian@unisinos.br – Av. Unisinos, 950, centro 6 – Exatas, São Leopoldo / RS, Brasil.

1. Introduction

The reinforced concrete has been established over the years as one of the most used building systems. According to Helene and Levy (2003) [1], the concrete will have a more promising future in the coming decades, once its architectural versatility, combined with increased durability, will enable the implementation and the development of any project.

For the concrete to achieve the forecasted resistances for the good functioning, it is necessary that hydration reactions are completed between cement and water. Therefore, the external temperature behaves as a catalyst of these reactions, the hotter it is, and the faster these reactions occur.

According to Shoukry et al. (2010) [2], the temperature, along with the relative humidity of the air plays a big role in the reactions of the hydration of the cement paste by affecting the properties of fresh and hardened concrete.

However, Brazil is comprised of a large territory, encompassing many kinds of weather conditions, including low temperatures in certain periods of the year. In the South region, for example, the weather can be compared to that of other Latin American countries and the world, where the incidence of low temperatures over long periods of the year is characterized by a temperate climate. Yet, the Brazilian norm of project of concrete structures, the ABNT NBR 6118:2007 [3] does not distinguish between the regions of the country or external temperatures. Structural designs, and consequently, the execution have been achieved without caution, in respect to temperature control in the early days of curing, which may lead to irreversible problems in these structures. According to Mehta and Monteiro (2008) [4]:

> "In this respect, the concrete equates to a child: to become a healthy adult, the newborn needs special attention in the first times of growth. However, in both instances, there is no clear definition of how long this early age period lasts."

The Portland cement, by reacting with water, forms a paste with more or less fluidity, depending on the percentage of added water. In the course of time, this mixture hardens by irreversible reaction of water with cement, acquiring mechanical strength able to turn it in an excellent material for structural performance, under the most diverse exposure environments (Isaia, 2005 [5]).

According to Anka et *al.* (2009) [6], the entire process of hydration of the cement in concrete is very complex, and can be influenced by many factors. Among the properties most impact the hydration process is the initial temperature of the concrete and also the temperature of air.

The tricalcium aluminate (C_3A), a component of the cement hydrates at a rate much quicker than the silicates. Neville (1997) [7] quotes the reactions of pure C_3A with water occur in a violent manner and results in an immediate hardening of the cement paste, also known as instant concrete setting time. In order to prevent this, gypsum (CaSO.2H₂O) is added to the clinker manufacturing process of Portland cement. According to Kirchheim et al. (2010) [8], an example of the action of the C₃A can be seen in the execution of lberê Camargo museum in Porto Alegre, where it was used white Portland cement with C₃A contents above 9%.

The calcium silicates ($C_3S \in \beta C_2S$) are responsible for about 75% of the constitution of ordinary Portland cement, exerting a dominating role in determining the characteristics of hardness, also known

as the rate of development of resistance. The hydration of C_3S and βC_2S in the Portland cement produces βC_2S in a family of the hydrated calcium silicates, which have similar structures that vary widely in the relation between calcium and silica in addition to the chemically combined water content (Mehta and Monteiro, 2008) [4]. However, the tetracalcium ferroaluminate (C_4AF) results in hydration products structurally similar to the products of C_3A , though the reactivity of C_4AF is slower (Neville, 1997) [7].

In parallel to the reactions, the heat of hydration of the Portland cement is generated which can be observed as a thermal energy resulting from the contact with water. This development of heat occurs quickly from the mixture of Portland cement clinker milled with water. The hydration of cement is characterized as an exothermic reaction, that is, a reaction that generates heat, thus the hydration process is directly related to the amount of heat generated.

Hence, what is expected of the Portland cement is a good correlation between the rate of the cement hydration and the heat of hydration. Cements with high hydration heat, hydrate faster compared to cements that generate less heat of hydration (Taylor, 1967) [9]. Kirchheim et al. (2010) [8] add that in certain works use large amounts of concrete, its thermal conductivity can be low and with a high heat release due to the hydration reaction, which can generate cracks through thermal retraction.

According to Mehta and Monteiro (2008) [4] the heat of hydration can sometimes be unfavorable, for example, in the mass-concrete structures. And sometimes be favorable, for example, in concrete work in the winter or in regions of low temperatures when the environment temperature may be too low to supply the energy required for the activation of the initial reactions of hydration. According to Zhang et al. (2008) [10], there is not a single value of activation energy for all concrete and their different formulations.

According to Pinto Barbosa et al. (2006) [11], the whole process of hydration of the cement can be compared starting from an evolutionary rate that depends on the concentration and temperature of all reagents of the solution. The hydration is accelerated at high temperatures and reduced at lower temperatures. Kim et al. (2002) [12] emphasize that concrete subjected to high temperatures at early ages reach higher early resistance, but reduce the growth rate of resistance over time. Husem and Gözütok (2004) [13] add that cures at high temperatures reduce the strength of concrete including being applied to conventional molded parts in conventional concrete and of high performance, which can cause problems in the future.

When the concrete is in a period of solidification or in the beginning of hardening, and has interference by low temperatures, these actions have a tendency to be decelerated or even reversed owing to the reduction in the rate of hydration of the active components of the cement (Cánovas, 1988) [14]. As for the heating, the mechanical properties of concrete decrease remarkably, resulting in a decrease in the quality of the concrete structure (Kelestemur and Demirel, 2010) [15].

According to Shoukry et al. (2010) [2], one must consider in structural design the variability of the evolution of concrete properties due to temperature, as this may affect their structural behavior. The authors demonstrated for a thermal variation of 80 $^{\circ}$ C (-25 to 55 $^{\circ}$ C) at 28 days of curing, there is a reduction of 38% and 26% of the resistance to compression and tension, respectively. However, the work was conducted in extreme temperature conditions of cur-

Table 1 – Chemical composition of cement			
Mechanical Properties	Testing of cement	Limit Standard	
Finesse #200 (75mm)	2,49	12	
Finesse #325 (45mm)	10,81	-	
Finesse Blaine (g/cm²)	3472	2600	
Initiation take time (min)	190	60	
End take time (min)	310	600	
Compressive strength, 3 days (MPa)	26,1	10	
Compressive strength, 7 days (MPa)	31,3	20	
Compressive strength, 28days (MPa)	40,4	32	
Chemical Properties	Testing of cement	Limit Standard	
Insoluble residue (%)	1,24	2,5	
Loss on ignition (%)	4,10	6,5	
MgO (%)	1,81	6,5	
SO ₃ (%)	2,00	4,0	
Na ₂ O (%)	0,11	-	
K ₂ O (%)	0,71	-	

ing, a condition rarely observed. There is no agreement on the behavior of concrete under low temperature, but positive, even for the lack of results with these characteristics.

In this research, in the middle of this, it was intendded to analyze the influence of external low temperature of the concrete at early ages in order to determine their mechanical properties under this condition.

Table 2 - Particle size analysis of fine and coarse aggregate				
	Fine aggregate		Coarse aggregate	
Opening of sieves (mm)	Retained (%)	Accumulated retained (%)	Retained (%)	Accumulated retained (%)
# 19	0	0	0	0
# 12,5	0	0	31,6	31,6
# 9,5	0	0	45,2	76,8
# 6,3	0	0	22,6	99,4
# 4,8	0	0	0,6	100
# 2,4	0,3	0,3	0	100
# 1,2	1,1	1,4	0	100
# 0,6	10,4	11,8	0	100
# 0,3	45,5	57,3	0	100
# 0,15	332	90,5	0	100
background (< 0,075)	9,5	100	0	100
Fineness modulus	1	,61	6,	77
Maximum size	1,2 mm		19 mm	
Specific gravity	2618 kg/m³		2590 kg/m³	
Unit mass released in the state	1419 kg/m³		1197 kg/m³	

2. Objective

The overall goal of this study was to compare the resistances to compression at 1, 7, 28 and 91 days and 28 days to traction for the cured concrete at temperatures ranging from zero to 25 °C, with intervals of 5 °C, thus analyzing the influence external temperature on the development of the mechanical properties of concrete.

3. Experimental Programme

For the accomplishment of the trial program it was aimed the reproduction of the effect of the external temperature on the concrete, by controlling the curing temperature of the specimens. Thus, the samples were conditioned to various cures in the first seven days, for testing the resistance to compression and traction.

It was given a trace to obtain the resistance to compression common to project, around 25 MPa at 28 days. For this purpose, it was defined the trace, in mass of 1: 2: 2.5 (cement: fine aggregate: coarse aggregate) with consistency, performed by the procedure specified in ABNT NBR NM 67:2003 [16], set at 90 +/- 10 mm.

3.1 Physical and chemical characterization of the materials

The characteristics of the materials used in the concrete are directly related to the performance and properties of the mixture. For the characterization of materials, tests were performed according the ABNT norms.

3.1.1 Portland Cement

The Portland cement which was used was CP II E 32. It was specified because it is a cement with a lower rate of additions, among the commercially ones available, and for not being a cement with high initial resistance. The specific mass used for the Portland cement was ρ = 3000 kg / m³, determined according to the ABNT norms NBR NM 23:1998 [17], while the mechanical and chemical properties are listed in Table 1.

3.1.2 Aggregates

The fine aggregate used was extracted from the river sand that presented a unitary mass ρ = 1419 kg/m³, determined according to recommendation by the ABNT NBR NM 45:2006 [18], and density of ρ = 2618 kg/m³, determined according to ABNT NBR 9776:1987 [19]. The coarse aggregate consists of crushed basaltic rock, with unit mass ρ = 1197 kg/m³, performed according to ABNT NBR NM 45:2006 [18]. The density was determined at ρ = 2590 kg/m³, by the method of hydrostatic balance.

The test for sieve analysis of aggregates was performed according to ABNT NBR NM 248:2003 [20], which foresees the determination of particle size distribution of coarse and fine aggregates for concrete. The results are shown in Table 2.

3.1.3 Water

Water coming from the public water supply was used for the execution of concrete.

Table 3 - Water/cement ratioand consistency of molding			
Мс	oldings	a/c ratio	Consistency (mm)
٦a	25° C	0,58	80
2ª	20° C	0,56	90
3ª	15° C	0,57	100
4ª	10° C	0,56	100
5ª	5° C	0,55	90
6ª	0° C	0,57	100

3.2 Mixture of concrete and molding of the specimens

At this stage, 62 cylindrical specimens were molded for trials to compression and 10 traction trials samples for a total of 72 samples metal molded in shapes with dimensions of 10 cm of diameter and 20 cm in height, two for each age, for six curing temperatures. The mixture was conducted in a concrete mixer with vertical shaft, with maximum capacity of 56 liters and rotational speed of 29 revolutions per minute (RPM). The time for adding all materials and homogenization of the mixture for all moldings was 18 ± 2 min. The order of the material in the mixer was the following:

a) Course aggregate;

- b) 80% of water;
- c) Cement
- d) Fine Aggregates;
- e) 20% of water;

After the stage of mixing the materials, it was measured the consistency of concrete through testing the concrete Abram's cone, according to ABNT NBR NM 67:1996 [16]. It was established the a/c ratio, the curing time and the consistency of the concrete, only for evaluating the influence of the curing temperatures on the mechanical properties of materials. The time for conducting the test was 8 \pm 2 minutes. The results of the slumps and a/c ratio are presented in Table 3. The concretes analyzed are similar, with all properties fixed, in order to analyze only the influence of the curing temperature in the final properties of the material.

Afterwards, the samples were molded in a period of 25 ± 2 minutes. Thus, the total time between the contact of the cement with water and the storage of specimens in the cure environment with controlled temperature at 51 ± 6 minutes.

3.3 Conditions of curing

The condition of cure of the samples was carried out in an environment of low controlled temperatures, simulating the behavior of the concrete when subjected to this incidence, as shows Table 4, and relative humidity of 50%. The equipment used was a sealed box with digital temperature control, which allows setting the temperature without affecting the relative humidity of the air for a predetermined time, in the case study, for 7 days.

In this condition, by keeping the samples at various curing temperatures in the first seven days, the behavior of the first reactions which occur at early ages can be analyzed.

Table 4 – Weather conditions and temperature of the molding			
Moldings Time and temperature of cure		perature of cure	
wordings –	0 a 7 days	8 a 91 days	
٦a	25° C	20° C	
2ª	20° C	20° C	
3ª	15° C	20° C	
4ª	10° C	20° C	
5ª	5° C	20° C	
6ª	0° C	20° C	

Presentation and Result Analysis 4.

After the rupture of the specimens in the mechanical tests, it was compared the results to reach conclusions regarding the subject.

4.1 Trial of compression of the cylindrical specimens

The results of the resistance to compression were divided into two stages, because it presents different behaviors. The first stage ranged from 1 to 7 days, while the second stage was conducted from 8 to 91 days.

The Table 5 shows the evolution of the resistance compression in the first 7 days, when the samples were conditioned to a controlled cure at low temperatures, ranging from 0° to 25 °C at 5 °C.

For better viewing, it was presented the results in Figure 1, relating the resistance compression in MPa, in the 'y' axis at the age of rupture of the samples of the trial in 'x' axis, in days.

In this first period of curing it can be observed a greater variation of resistance in the first day of measurement, which was 11.4 MPa for a temperature of 25 °C and at 1.2 MPa for a temperature of 0 °C. The higher curing temperatures presented superior outcomes of resistance

Table 5 – Evolution of compressive strength in healing controlled				
	Compressive strength			
°C	1 day (MPa)	7 days (MPa)		
25	11,4	21,5		
20	11	23,4		
15	8,3	24,4		
10	6,5	21,7		
5	3,5	18		
0	1,2	18,8		

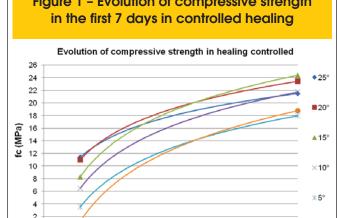


Figure 1 - Evolution of compressive strength

to compression and the resistance was gradually decreased to the lowest temperature with the worst performance, as might be expected.

3

Time (days)

2

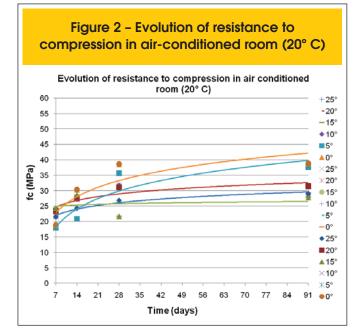
0 0 ● 0°

On the seventh day this variation was 24.4 MPa for a temperature of 15 °C and at 18 MPa for a temperature of 5 °C. The difference between the highest and lowest value decreased 37.25% compared to the first period. That is, in the 7 days of curing, the influence of initial curing temperatures have been lower, reaching even to overlap different curves. Although the resistance gain was more significant for cured concretes at lower temperatures, approaching the cured concrete resistance at 0 °C increased about 1,600% between the 1st and 7th day, compared to a gain of 88% of the cured at 25 °C.

Table 6 shows the evolution of resistance from 14 to 91 days of curing. It is also illustrated in Figure 2, the results in chart form, for better viewing.

In the second period of cure it is observed the approximation of the results from day 7, the inversion in resistance values occurring

Table 6 - Evolution of resistance to compression in air-conditioned room (20° C) **Compressive strength** 14 days 28 days 91 days °C (MPa) (MPa) (MPa) 25 24,3 26,9 29.2 20 27,5 31 31,4 15 28,7 21,7 27,8 10 27,3 31.8 28,7 5 20,9 35,6 37,6 0 30,3 38,6 38,8



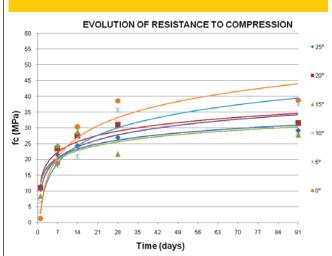
from day 14, with the concrete cured at lower temperatures and showing better results than those cured at higher temperatures.

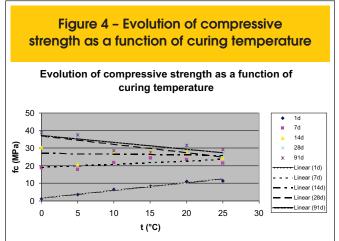
At 28 days the ratio of resistance with the previous age followed the trend of higher growth for lower temperatures. The variation of resistance at this age was 21.7 MPa for a temperature of 15 °C, 38.6 MPa for a temperature of 0 °C, considering a 43% reduction in the range of 15 °C, for the total range of 25 °C the reduction was 30%, similar to the results in the referenced bibliography. For the age of 91 days the ratio between the resistance of the concretes maintained the tendency, with the cured at zero and 5 °C with higher rates of resistance to compression. It is presented in Table 7 with all values grouped.

Figure 3 shows the behavior in graph form, where it was observed the highest resistance to compression for concretes cured under high temperatures at early ages, with the inversion occurring at 14 days, showing that the slow hydration is an advantage over time for the concrete structure.

Such behavior is evidenced in Figure 4, which correlates the compressive strength in MPa, in the 'y' axis, with the curing

Figure 3 – Evolution of compressive strength





temperature, in °C, in the axis 'x' to the ages of the tests of the samples. It is observed the behavior of the outcomes at 1

Table 7 – Evolution of compressive strength at 91 days					
	Resistência à compressão				
°C	1 day MPa	7 days MPa	14 days MPa	28 days MPa	91 days MPa
25	11,4	21,5	24,3	26,9	29,2
20	11	23,4	27,5	31	31,4
15	8,3	24,4	28,7	21,7	27,8
10	6,5	21,7	27,3	31,8	28,7
5	3,5	18	20,9	35,6	37,6
0	1,2	18,8	30,3	38,6	38,8

Table 8 – Behavioral equations relating the compressive strength and curing temperature		
Property	Equation behavior	
1 day	fc = 0,4303*† + 1,6048	
7 days	fc = 1,1851*t + 18,986	
14 days	fc = -0,0503*t + 27,129	
28 days	fc = -0,4709*t + 36,819	
91 days	fc = -0,3857*t + 37,071	

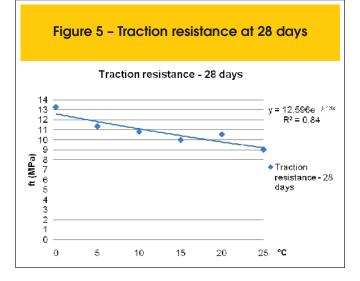
day is increasing, that is, the higher the cure temperature, the higher the compression resistance at this age. This trend is again observed at 7 days, but more smoothly. At 14 days the equation is almost linear, thus independent of the curing temperature on the compression resistance is similar. While at 28 to 91 days the behavior of the results is decreasing, that is, the concrete compression resistance is affected by the increase of the curing temperature.

For all ages there were determined behavioral equations, shown in Table 8. The described behavior can be analyzed through equations, for the first number, which multiplies the 't' (cure temperature) is positive for increasing results at 1 and 7 days, close to zero at 14 days, showing the linearity and negative when the values decrease to 28 and 91 days. Yet, the isolated portion of the equation represents the value that the line intersects the axis 'y', that is, the compressive strength when cured at 0 °C. This value is higher for curing temperatures that provided the greatest resistance to compression and lower for those who reached the lowest values, it means, higher for higher temperatures.

4.2 Trial to determine the resistance to traction by diametrical compression of the cylindrical specimens

The presentation of the resistance to traction results at 28 days of curing are shown in Table 9. Figure 5 illustrates the behavior of the

Table 9 – Tensile strength at 28 days		
Traction resistance		
Temperature (°C)	28 days (MPa)	
25	9,0	
20	10,5	
15	10,0	
10	10,8	
5	11,3	
0	13,2	



equation, relating the resistance to traction, in the 'y' axis, with the curing temperature in $^{\circ}$ C, in the 'x' axis.

It is observed that, again, the results at 28 days were higher than the cured concretes at lower temperatures, confirming the behavior seen for the resistance to compression. The resistance variation for age was 9.0 MPa to 25 °C, 13.2 MPa for a temperature of 0 °C, considering a 31% reduction in the range of 25 °C, approaching the results presented in referenced bibliography. And the correlation coefficient was 0.85, considered to be acceptable for this type of trial.

5. Conclusions

After carrying out this study, it can be observed in the early ages, between 1 and 7 days, the resistance to compression of cured concrete at higher temperatures was higher compared to the resistance to lower curing temperatures, as was expected. At these ages the increase in resistance was due to the high degree of hydration of these parts, explained by the high value of the activation energy. It is noteworthy the curing temperatures of 20 °C and 25 °C for 1 day, which showed the highest values. However, on day 7, when the activation energy does not exercise much influence in the parts, the resistance had increased closeness

From the day 14 there was an inversion in the samples of greatest resistance, that is, those who were initially cured at low temperatures achieved the best results, but with lower differences between them. These differences increased at 28 days, with the best performance to the parts initially cured at 0 °C. Finally, it was proven that the more slowly it is the hydration of Portland cement, the better the formation of its crystalline structure, thus justifying superior performance for the parts cured in its early ages at low temperatures, that is, temperatures which slow down and / or slow the hydration process.

6. References

[01] HELENE, P. R. L.; LEVY S. M. "Estado da arte" do concreto como material de construção. São Paulo: Exacta. 2003. 8p.

- [02] SHOUKRY, S. N.; WILLIAM, G. W.; DOWNIE, B.; RIAD, M. Y.; Effect of moisture and temperature on the mechanical properties of concrete. USAL: Elsevier, 2010.
- [03] ASSOCIAÇÃO BRASILEIRA DE NORMAS TÉCNICAS. NBR 6118. Projeto de estruturas de concreto. Procedimento. Rio de Janeiro: ABNT, 2007.
- [04] MEHTA, P. K.; MONTEIRO, P. J. M. Concreto: microestrutura, propriedades e materiais. São Paulo: Ibracon, 2008. 674 p.
- [05] ISAIA, G. C. Concreto: ensino, pesquisa e realizações. São Paulo: IBRACON, 2005. 1600p.
- [06] ANKA ILC; GORAN TURK; FRANCI KAVCIC; GREGOR TRTNIK. New numerical procedure for the prediction of temperature development in early age concrete structures. USAL: Elsevier, 2009.
- [07] NEVILLE, A M. Propriedades do concreto. Tradução Eng. Salvador E. Giammusso. São Paulo: Pini, 1997. 828 p.
- [08] KIRCHHEIM, A. P.; SOUZA, R. B.; DAL MOLIN, D. C. C.; MONTEIRO, P. J. M. Álcalis incorporados ao aluminato tricálcico: efeitos na hidratação. Ambiente construído. 2010. 14p.
- [09] TAYLOR H. F. W. La quimica de los cementos. Bilbao: Urmo, 1967. 512 p.
- ZHANG, J.; CUSSON, D.; MONTEIRO, P.; HARVEY, J.; New perspectives on maturity method and approach for high. USAL: Elsevier, 2008.
- [11] PINTO BARBOSA, M.; BERTOLUCCI, F. S.; PINTO, R. C. A.; PERES, L. D. P. Avaliação da energia aparente de ativação do cimento CP-II E CP-V com adição de superplastificantes. Anais do VI Simpósio EPUSP sobre Estruturas de Concreto, 2006. 15 p.
- [12] KIM, J. K.; HAN, S. H.; SONG, Y. C.; Effect of temperature and aging on the mechanical properties of concrete Part I. Experimental results. USAL: Elsevier, 2002.
- [13] HUSEM, M.; GOZUTOK, S.; The effects of low temperature curing on the compressive strength of ordinary and high performance concrete. USAL: Elsevier, 2004.
- [14] CÁNOVAS, M. F. Patologia e terapia do concreto armado. São Paulo: PINI, 1988. 522 p;
- [15] DEMIREL, B.; KELESTEMUR, O.; Effect of elevated temperature on the mechanical properties of concrete produced with finely ground pumice and silica fume. USAL: Elsevier, 2010.
- [16] ASSOCIAÇÃO BRASILEIRA DE NORMAS TÉCNICAS. NBR NM 67. Concreto – Determinação da consistência pelo abatimento do tronco de cone. Rio de Janeiro: ABNT, 1998.
- [17] ASSOCIAÇÃO BRASILEIRA DE NORMAS TÉCNICAS. NBR NM 23. Cimento. Determinação da massa específica. Rio de Janeiro: ABNT, 1998.
- [18] ASSOCIAÇÃO BRASILEIRA DE NORMAS TÉCNICAS. NBR NM 45. Determinação da Massa Unitária de Agregados. Rio de Janeiro: ABNT, 2006.
- [19] ASSOCIAÇÃO BRASILEIRA DE NORMAS TÉCNICAS. NBR 9776. Determinação da Massa Específica de

Agregados Miúdos - Por meio do frasco de Chapman. Rio de Janeiro: ABNT, 1987.

[20] ASSOCIAÇÃO BRASILEIRA DE NORMAS TÉCNICAS. NBR NM 248. Agregados – Determinação da composição granulométrica. Rio de Janeiro: ABNT, 2003.